



BUILDING PRODUCTS

# WOLF TRIM + MOULDINGS

LITTLE DETAILS MAKE A BIG IMPACT.

Want to set your property apart from others in your neighborhood? It starts with the smallest details. Wolf Trim and Mouldings add a touch of class to your home's exterior and help it stand out. They are made of high-cell density PVC, so they last for years and require virtually no maintenance. They're available in a range of styles to complement any home and design preference, and are priced affordably, so they fit any budget. Get your home noticed in a big way with Wolf Trim and Mouldings.

**WOLF** TRIM

**WOLF** MOULDINGS

**WOLF** PVC COLUMN WRAPS



# EASY TO WORK WITH AND SO MUCH MORE.

Wolf Trim offers all the advantages of premium PVC performance — without the premium price. Available in smooth matte and rich woodgrain finishes, Wolf Trim products are made from high-density PVC that will not absorb moisture. They're guaranteed not to swell, rot, split, cup, craze, or delaminate even under the harshest weather conditions.

#### FEATURES:

- » Easy to work with
- » Lightweight, high-cell density PVC
- » Highest quality sealed edges
- » Won't absorb moisture
- » Can be cut, drilled, routed, mitred, nailed or glued just like wood — no special tools required
- » Can be heat formed
- » Suitable for ground masonry contact applications
- » Never needs to be painted—unless desired
- » Matching mouldings profiles
- » Matching Cortex® plug fastening system available
- » Peel away film for added protection









#### **WOLF TRIM PRODUCTS & DIMENSIONS**

PVC TRIM									
	3"	4"	5"	6"	8"	10"	12"	14"	16"
5/ <sub>8</sub> " X		•		•	•	•	•	•	•
1" ×	•	•	•	•	•	•	•		•
5/ <sub>4</sub> " ×		•	•	•	•	•	•		•

#### CORNER BOARDS

Outside Corner Board

Outside Corner Board w/ Flex Nail Fin - Profile Extruded

Outside Corner Board w/ Routed J

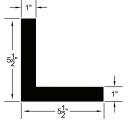
Outside Corner Board w/ Nail Fin and J - Profile Extruded

#### **Outside Corner** 5/4" x 4" or 6"

Available in:

• 5½" x 5½"





#### SPECIALTY TRIM

	4"	6"
5/4" Trim w/ Routed J	•	•

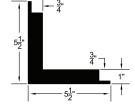
5/4" Trim w/ Nail Fin and J - Profile Extruded

#### Outside Corner w/ Routed J 5/4" x 4" or 6"

Available in:

• 5½" x 5½"

• 3½" x 3½"

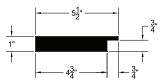


#### Trim w/ Routed J 5/4" x 4" or 6"

Available in:

• 5½" x 4¾"

• 3½" x 2¾"



#### BEADED

Bead Board ½" x 6" x 18' Fully sealed through profile extrusion

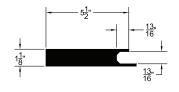
Beaded Sheets ½" x 4' x 8' Edge & Center Bead Square Edge

#### Trim w/ Nail Fin and J 5/4" x 4" or 6"

Available in:

• 51/2"

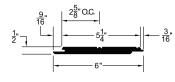
• 31/2"



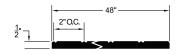
	8'	10'	18'	20'
<sup>3</sup> / <sub>8</sub> " x 4 <sup>1</sup>	•	•	•	
$\frac{1}{2}$ " x 4"	•	•		

 $\frac{5}{8}$  x 4  $\frac{3}{4}$ " x 4

**Bead Board** 1/2" x 6" x 18'



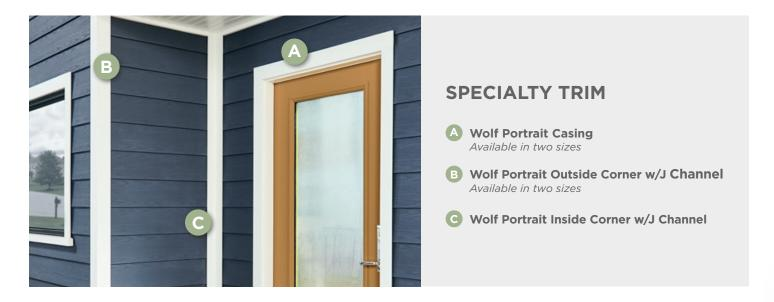
**Beaded Sheets** 1/2" x 4' x 8'



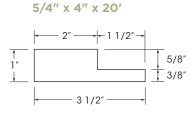
1" x 4"

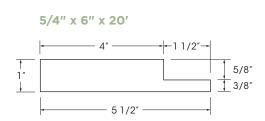
#### **SPECIALTY TRIM**

#### FOR WOLF PORTRAIT SIDING

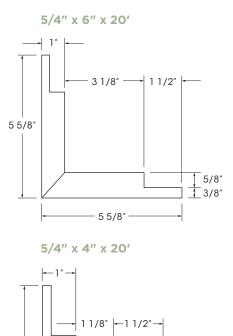


#### Wolf Portrait Casing





#### Wolf Portrait Outside Corner w/J Channel



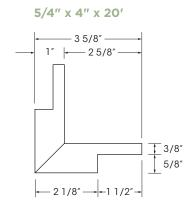
-35/8"

5/8"

3 5/8"

#### C

#### Wolf Portrait Inside Corner w/J Channel

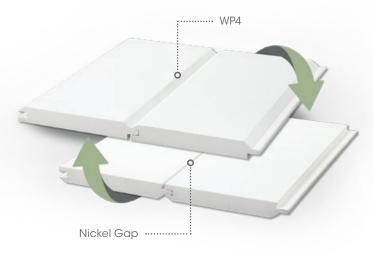


#### **TONGUE & GROOVE**

### ADD A VERSATILE, DISTINCTIVE ACCENT TO ANY OUTDOOR SPACE.

Incorporate the modern, on-trend aesthetic of our newest tongue and groove profiles into your next design. Our reversible nickel gap, WP4, and shiplap products — new additions to our popular trim and mouldings collection — let you add a distinctive accent to virtually any outdoor space. Made of lightweight, high-cell density PVC, they are easy to work with, making installation fast and simple.

#### WP4 & Nickel Gap



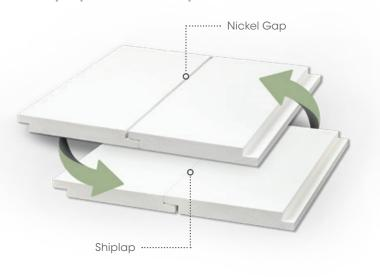
#### DIMENSIONS

Nominal	Actual	18' Length
1" × 6"	<sup>3</sup> / <sub>4</sub> " x 5 ½"	•
1" x 8"	<sup>3</sup> / <sub>4</sub> " × 7 <sup>1</sup> / <sub>4</sub> "	•

#### FEATURES:

- » Tongue & groove profile
- » Reversible one product, two design options
- » Won't absorb moisture
- » Bright white finish
- » Cut, drill, miter, nail or glue, just like wood no special tools required
- » Suitable for contact with ground masonry
- » Matching moulding profiles
- » Matching Cortex® plug fastening system available

#### Shiplap & Nickel Gap



#### WOODLANDS COLLECTION

# A BEAUTIFUL ACCENT OF COLOR AND TEXTURE WITHOUT THE MAINTENANCE

Add a contrasting touch of warm, woodgrain texture and color to your covered porch and soffits with the Wolf Woodlands Collection of low-maintenance Edge and Center Bead.

The tongue-and-groove design beautifully accents your outdoor space with the look of real hardwood, but offers the durable performance and weather resistance of high-cell density PVC and never requires staining.


#### FEATURES:

- » Available in 6 rich colors, each featuring authentic woodgrain texture
- » Tongue-and-groove with hidden fastening installation
- » Won't absorb moisture or swell, rot, split or delaminate
- » No special tools required cut, drill, miter, nail or glue it just like wood
- » Each board measures ½" x 6" x 18'

\*Not for use in direct sunlight

























Slate

Toasted Oak

# THE PERFECT COMPLEMENT TO EVERY HOME.

Wolf Mouldings are made with the same high-cell density PVC as our Wolf Trim and are available with a wide variety of lengths and widths in more than 30 profiles. They have the same durable, low-maintenance features as Wolf Trim—and the same money-saving value, too.


#### **FEATURES**:

- » Easy to work with
- » Lightweight, high-cell density PVC
- » Profile extruded for a clean finish
- » Won't absorb moisture
- » Can be cut, drilled, routed, mitred, nailed or glued just like wood—no special tools required
- » Can be heat formed
- » Suitable for ground masonry contact applications
- » Never needs to be painted unless desired
- » Matching Cortex® plug fastening system available





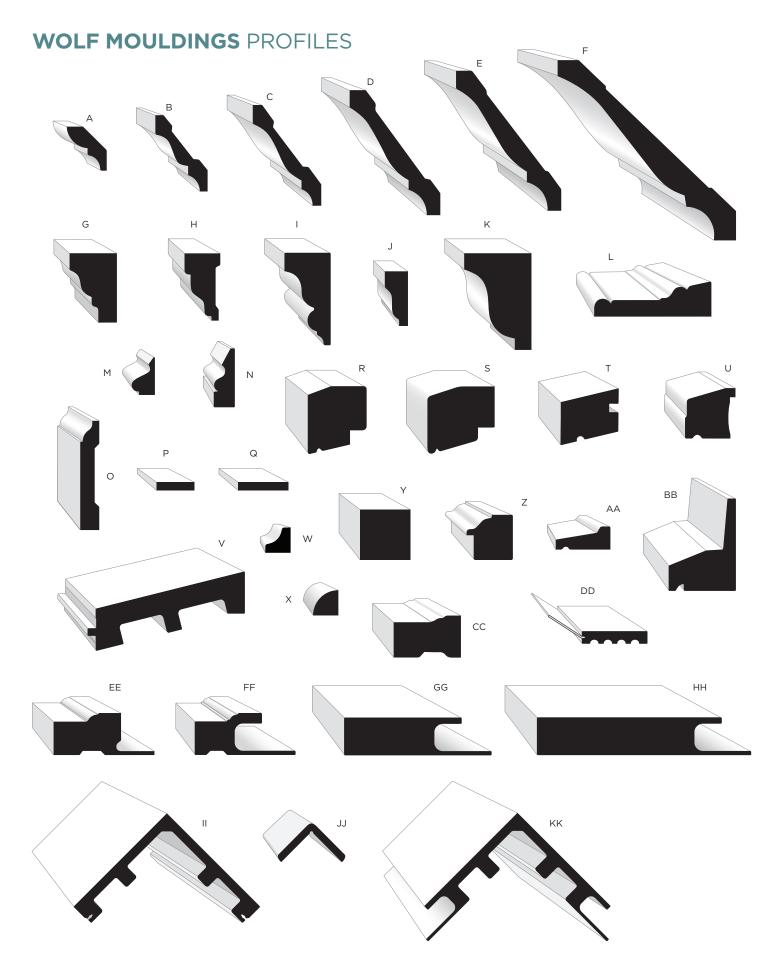




#### **WOLF MOULDINGS DIMENSIONS**

	Profile	Dimension
А	Bed Mould	1-3/4" x 9/16"
В	Crown	2-3/4" x 9/16"
С	Crown	3-5/8" x 9/16"
D	Crown	4-5/8" x 11/16"
Е	Crown	5-1/4" x 11/16"
F	Crown Moulding	7-1/2" x 1-1/16"
G	Rams Crown	1-13/32" x 2-1/16"
Н	Rake Moulding	2" x 1-1/16"
I	Imperial Rake Moulding	2-3/4" x 1-3/8"
J	Shingle	1-5/8" x 11/16"
K	Pediment	2-7/8" x 2"
L	Adams Casing	3-1/2" x 1-1/16"
М	Base Cap	1-1/8" x 11/16"
Ν	Band Moulding	1-3/4" x 5/8"
0	Colonial Base	9/16" x 3-1/4"
Р	Lattice	1/4" x 1-1/8"
Q	Lattice	1/4" x 1-1/2"
R	Historic Sill	1-3/4" x 2-1/32"
S	Large Sill Nose	2" x 2"

	Profile	Dimension
Т	Sill Nose w/ Groove	2-1/16" x 1-1/4"
U	Sub Sill Nose	1-3/8" x 1-1/2"
V	Replacement Sill	5-5/32" x 1-1/4"
W	Scotia	3/4" × 3/4"
Χ	Quarter Round	3/4" x 3/4"
Υ	Square	1-1/2" x 1-1/2"
Z	Back Band	1-3/16" x 1-11/32"
AA	Drip Cap	1-5/8" x 11/16"
ВВ	Water Table	2" × 2-3/4"
CC	Brick Mould	2" x 1-1/4"
DD	Garage Door Thermo Stop	1-15/16" x 3/8"
EE	Brick Mould w/ Fin	2" x 1-1/4"
FF	Brick Mould w/ J and Nail Fin	2" x 1-1/4"
GG	5/4" x 4" Casing w/ J and Nail Fin	3-1/2" x 1-1/8"
НН	5/4" x 6" Casing w/ J and Nail Fin	5-1/2" x 1-1/8"
Ш	Outside Corner w/ Flex Nail Fin	5-1/2" x 5-1/2"
JJ	Outside Corner	1-1/2" x 1-1/2"
KK	Outside Corner w/ J and Nail Fin	5-1/2" x 5-1/2"



14 **WOLF** TRIM + MOULDINGS

# **EASY TO INSTALL.**EASIER TO ADMIRE.

Wolf PVC Column Wraps provide quick, easy installation around structural supports. Available in six sizes, Wolf PVC Column Wraps won't peel, rot or absorb moisture. Plus, the patented snap design makes it easy to give homes a classy finishing touch and long-lasting good looks.

#### **FEATURES:**

- » Quick, easy installation around structural supports
- » Patented snap design
- » 3/8" PVC wrap eliminates peeling and rotting
- » No external fasteners required

SIZES		
	8.5'	10¹
4" × 4"	•	•
6" x 6"	•	•
8" x 8"	•	•






#### **WOLF COLUMN WRAP COMPONENTS**



#### **INTERLOCKING DESIGN**



US Patent: #7,997,044

Wolf PVC Column Wraps feature a patented snap design to make installation quick and simple.

#### RECOMMENDED ADHESIVES

Wolf recommends professional-grade PVC TrimWelder products from Extreme Adhesives.

## ADHESIVES

#### TRIMWELDER FEATURES:

- » Color matched to Wolf Trim produces a virtually invisible bond
- » Can be painted, stained, drilled and nailed
- » Provides excellent weather and UV resistance
- » Cures clean and tack-free

- » Two formulas for 5-minute (fast cure) and 20-minute (slow cure) work times
- » Fast cure has 50% of ultimate strength in 35 minutes
- » WHITE HOT for scarf joints and mitres







**WOLF** TRIM + MOULDINGS



Wolf Home Products\* is an innovator in the building products industry.

Transforming homes for 180 years, Wolf Home Products has been the preferred home building products brand by families across North America who value the importance of their home and time together to build lasting memories in the spaces they enjoy most. With a vast inventory of kitchen and bath, outdoor living and building products, Wolf Home Products delivers orders in a fraction of the time, ensuring unparalleled value when and where customers need it. Wolf stands behind its service, cultivated with years of business experience into a total satisfaction guarantee.









Outdoor Living



**Building Products** 

wolfhomeproducts.com | © 2024 Wolf Home Products. All Rights Reserved.

All photos are representative of product. Please review an actual product sample with your dealer before making your final selection. Information contained within is subject to change without notice. Not all products available in every market.